



Specification

Seating Capacity	4 Person
Dimensions	226" X 93" X 53" / (574 cm X 236 cm X 134 cm)
Useable Swim Area Dimensions	124" or 315 cm
Dry Weight	3,060 lbs / 1,388 kg
Filled Weight (Spa Volume)	21,317 lbs / 9,672 kg
Water Capacity (Spa Volume)	1,762 US gallons / 6,670 L
Water Capacity (Hot Tub Volume)	315 US gallons / 1,192 L
Electronic Controls	IN-K1000 SS Keypad
Pump 1	North America (60 Hz): 2- Speed, 3 HP, AMPs 10.0/3.5
	Europe (50 Hz): 2- Speed, 2.5 HP, AMPs 8.6/2.8
Pump 2	North America (60 Hz): 1- Speed, 5 HP, AMPs 15.0
	Europe (50 Hz): 1- Speed, 4 HP, AMPs 12.7
Pump 3	North America (60 Hz): 1- Speed, 5 HP, AMPs 15.0
	Europe (50 Hz): 1- Speed, 4 HP, AMPs 12.7
Circulation Pump	N/A
Total Seat Jets	39
Seat A Jets	(10)-6015060; (4)-6015059
Seat B Jets	(2)-6030069
Seat C Jets	(4)-6015060; (8)-6015061
Seat D Jets	(2)-6030069; (2)-6030070; (2)-6030071
Footwell	(2)-6015060; (2)-6015059; (1)-6035074
Massage Selectors	YES
Air Controls	3
Water Management System	See Options Below
LED Lighting	(2)-20 LED Large Light
Synthetic Cabinet Colours	Driftwood, Midnight
Acrylic Colours	Silver Marble, Alpine Mist, Pure White
Headrests	4
Waterfalls	(3)- Swim Life Waterfalls
Electrical Requirements	(-)

Warranty.....

Options/ Special Features.....



White

America (60 Hz): 240 V,48 AMPs GFCI RATED: 60 AMPs

Europe (50 Hz):230V, 28A or suitably rated circuit breaker to comply with local electrical codes. RCD breakers with MC.

10/5/3 Year limited

1) Fitness and Fun:

- Aqua Rowing Kit
- SL Aquastrength Fitness Kit
- 24" Stainless Steel Exercise Bar
- 48" Stainless Steel Exercise Bar (Left Side Only)
- Form Goggles

2) Covers:

- Safety Insulating Cover
- Summer Cover with Tie Downs
- **Bi-Fold Cover Option**
- Rollaway Cover + (Need to delete Hardcover)
- Bracket for Rollaway Cover
- Cover Remover (Standard)
- Cover Remover Plus (Hydraulic)

3) Hydrotherapy & Swim:

- Swim fall Waterfall and lighting
- Galaxy Lighting update
- Wave rider Current Control

4) Water Management:

- Swim Life Clear Stream Mineral System
- EZ- Pure Ozone System (Must Delete Pure Water System)

5) Steps:

5 Tier Aqua Step

6) Heater Options:

- Auxiliary Heating System By-pass Loop (Swim Spa)
- Additional Heating (Optional on All Swim Spa)

7) Other Popular Upgrades & Options:


- **GFCI**
- Tether Cord (Optional on All Swim Spa)
- Swim Sync System (Both Hot Tub & Swim spa)







Massage Selector/Air Control Diagram



Seat Depth

A = 27.625" (70.17cm)

B = 25.00" (63.50cm)

C = 25.00" (63.50cm)

D = 25.00" (63.50cm)

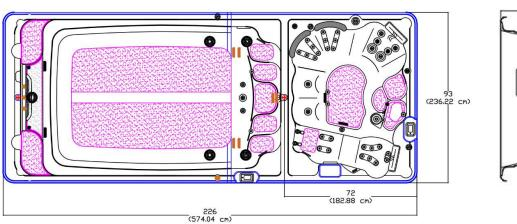


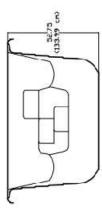
LISTED DIMENSIONS REPRESENT DISTANCE FROM THE TOP OF ACRYLIC TO LOWEST POINT IN THE SEAT. TOLERANCE $\pm 1/16$ '' (0.158CM)

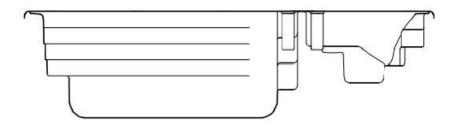




Dimensions









IMPORTANT! Always measure each swim spa for exact dimensions BEFORE designing its foundational support and/or decking

NOTE:

Dimensional tolerances are as follows due to variations in manufacturing:

Length / Width / Height(s): +/- 3/8"

Height Variance (side to side): +/-1/4"









Year:	2023
Model:	Swim Life- 19SL Dual Stream Swim Expert
Size:	226" X 93" X 53" / (574 cm X 236 cm X 134 cm)
Series:	Swim Expert
Main Keypad:	IN. K1000 SS Keypad (7005093)
Spa Pack and	Heater: 4 KW 240 V (NA) & 3 KW 230V (EU)
Heater:	Controller GECKO IN.YE-6 NA / IN.YE-5 EU
Pump #1:	North America (60 Hz): 2- SP, 3 HP, AMPs – 10.0/3.5 (6505159)
	Europe (50 Hz): 2- SP, 2.5 HP, AMPs – 8.6/2.8 (6510038)
	North America (60 Hz): 1- Speed, 5 HP, AMPs 15.0 (6505149)
Pump #2:	Europe (50 Hz): 1- Speed, 4 HP, AMPs 12.7 (6510044)
	North America (60 Hz): 1- Speed, 5 HP, AMPs 15.0 (6505149)
Pump #3:	Europe (50 Hz): 1- Speed, 4 HP, AMPs 12.7 (6510044)
Circulation Pump:	N/A
•	18- CLUSTERSTORM JET- DIRECTIONAL (6015060),
	8- CLUSTERSTORM JET- TWIN ROTO (6015061),
	6- UNIBODY OZONE CLUSTER JET (6015059),
	5- POLYSTORM JET – RIFLED (6030069) ,
Therapy Jets:	5- POLYSTORM JET – GALAXY MASSAGE (6030070),
	2- POLYSTORM – TWIN ROTO (6030071) ,
	2- POWERSTORM JET – DIRECTIONAL (6035074),
Swim Jets:	4- POWERSTREAM (ROUND) JET – (6035072) ,
Julius Section	1- POWERSTORM (OVAL) JET – (6035073) ,
	2- WIDESTREAM SWIM JET – (6035070)
Air Controls:	(3)- Air Control (4525098)
	(1)- 2" Water Diverter (4525091), (1)- 1" Water Diverter
Diverters:	(4525130),
Filters:	(3) - 50 SQ.FT Filter (5530025)



Revision 12/13/22